





# **SOLUTION FRAME**

Clean lines, a straightforward design, these are the features that make Shaker doors timeless. A door that adds effortless style to any home needs a frame and glass to complement its unique features. The Solution series doorlites feature a low-profile, flat frame and patterned glass that was created to complement the clean, simple designs of our Shaker and flush doors.

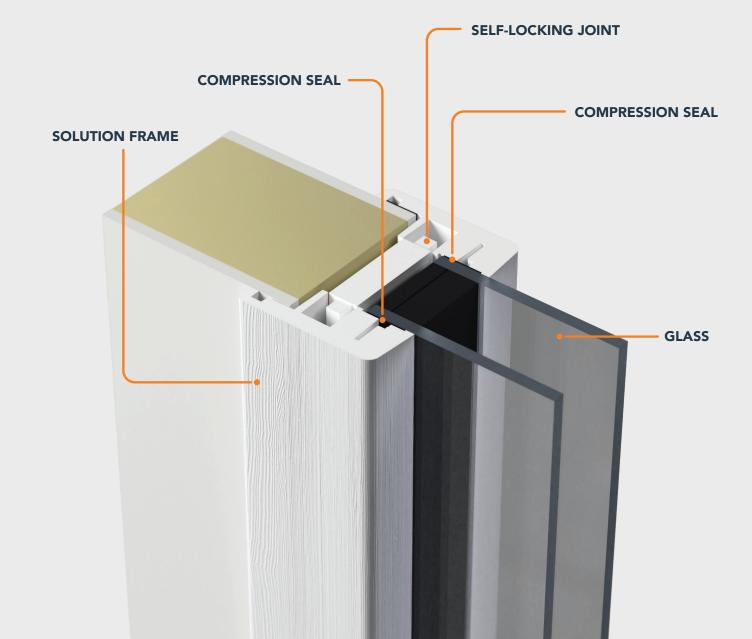
The Solution Doorlite Series is available in various sizes, which makes it easy to create and customize an infinite number of contemporary looks. The screwless design eliminates holes and plugs and saves valuable time in installation as a traditional screw frame requires extra time to install screws and plugs. The frame features a patented interlocking joint and compression seal that adheres to the door and creates a powerful compression seal and bond. It safely locks decorative glass in place, while beautifully illuminating and bringing out the features of the glass Its versatility matches many styles, such as Modern, Craftsman, Mid-Century, and so many more. There are no screw holes, is built to resist warping, and is available in a textured vertical grain pattern in both white and tan.





### **FEATURES & BENEFITS**

- No unsightly plug or screw holes
- Available in white or tan
- Textured, vertical grain pattern
- Matches various architectural styles
- Shaker-style low profile
- Patented frame system
- Built to resist warping
- Easy installation- saves on labor cost



### **TEXTURED GLASS OPTIONS**



CLEAR / LowE



WHITE LAMINATE



SANDBLAST






SABLE

NARROW REED

#### **FRAME OPTIONS**







\* AVAILABLE WITH DECORATIVE GLASS OPTIONS.

## FRAME CONFIGURATION EXAMPLES



STAGGERED 5 LITE 8″ x 6″



DIAMOND 4 LITE 8″ x 8′



STAGGERED 4 LITE 8″ x 8″



**CENTERED 4 LITE** 8″ x 8′



STAGGERED 3 LITE 3" x 22"



**MODERN 4 LITE** 22" x 3"



**MODERN 6 LITE** 22" x 3"



FOUR LITE 22" × 8"



FIVE LITE 22″ x 8′



FOUR LITE 22" x 10"



8″ x 36′



THREE LITE 22" x 15'



STACKED 6 LITE 3" x 22"



SINGLE TOP LITE 22" x 15"



SINGLE LITE 7″ x 64′



7″ x 64′



STAGGERED TWIN LITE



EIGHT LITE

8″ x 8′



## **SHAKER FAMILY CONFIGURATION OPTIONS**





**DIVIDED 3 LITE TOP** 22" x 15" \*




**DIVIDED 6 LITE TOP** 22" x 15" \*





**HALF LITE** 22″ x 36″ \*

\* AVAILABLE WITH DECORATIVE GLASS OPTIONS. PLEASE REFER TO OUR FULL LINE CATALOG.









#### www.plastproinc.com

5200 W. Century Blvd, 9th Floor Los Angeles, CA 90045 Phone: (800) 779-0561 Fax: (310) 693-8620



© 2024 Plastpro Inc. All Rights Reserved Product # MKLSFB2024 Updated June 2024