


COMMERCIAL **ADA DOOR**

AVAILABLE HEIGHTS AVAILABLE WIDTHS



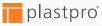
Plastpro's Commercial ADA Series complies with official ADA standards, offering accessible, durable, and attractive products suitable for public venues. These models feature extended top and bottom rails and added reinforcement to accommodate and support necessary hardware. Available in three heights, these functional doors also provide abundant natural light through the flush glazed glass full lite.

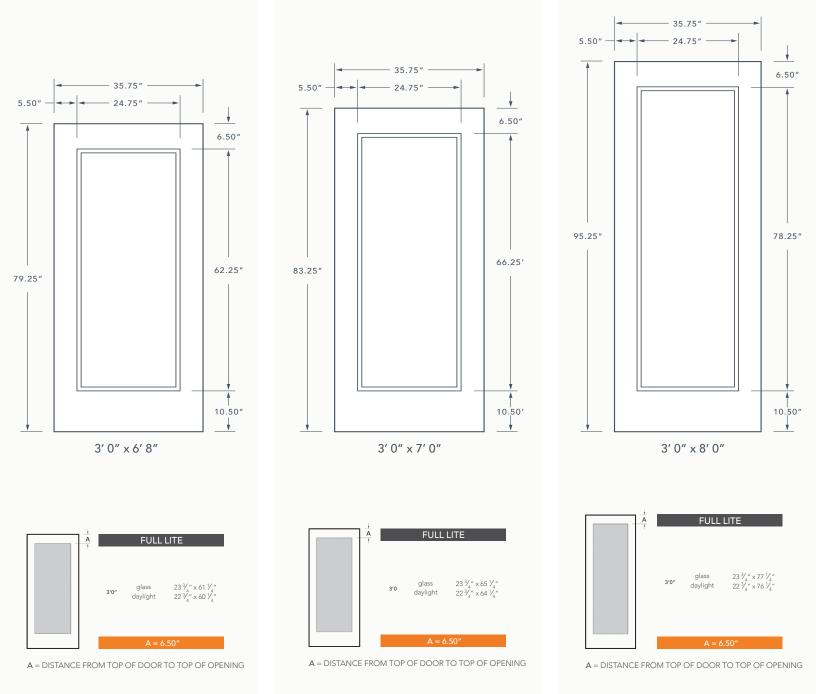
* Special Order

FEATURES & BENEFITS

- **1** REINFORCED STILES For Panic Bar hardware and Exit Rim devices.
- **6.5" TOP RAIL** Accommodates regular and parallel arm closures
- 5.5" FACE STILES Accommodates all types of commercial hardware (including 2-3/4" backset 161 prep and mortise locks).
- **4** BOTTOM RAIL TO ACCOMODATE 10" KICK PLATE To protect your door and enhance accessibility, this 10.50" bottom rail allows the installation of a kick plate, up to 10" tall.
- 5 REMOVABLE GLASS STOP Switch the glass as needed without changing the entire door.







COMMERCIAL ADA DOOR

WWW.PLASTPROINC.COM

© 2021 Plastpro Inc. All Rights Reserved Product # MKLADB2021 Updated July. 2021